

ONITY ONE

Mercury Products meet

Neonatal Resuscitation Program[™] & S.T.A.B.L.E. Guidelines





Reference: Copyright © 2016 American Academy of Pediatrics and American Heart Association. Neonatal Resuscitation®, 7th Edition, Published by the American Academy of Pediatrics, 141 Northwest Point Boulevard, Elk Grove Village, IL 60007-1019, www.aap.org

Reference: The S.T.A.B.L.E. Program, Guidelines for Neonatal Healthcare Providers - 6th Edition. ©2013 Kristine A. Karlsen. All rights reserved, Salt Lake City, S.T.A.B.L.E., Inc., www.stableprogram.org

S.T.A.B.L.E. - Sugar & Safe Care, Temperature, Airway, Blood Pressure, Lab Work, Emotional Support



Neonatal Resuscitation Program[™] Guidelines

Reference: Copyright © 2016 American Academy of Pediatrics and American Heart Association. Neonatal Resuscitation®, 7th Edition, Published by the American Academy of Pediatrics, 141 Northwest Point Boulevard, Elk Grove Village, IL 60007-1019, www.aap.org



NRP Guidelines:

T-Piece Resuscitator recommendations, along with a resuscitator comparison chart, are included in the NRP quidelines.

Mercury Medical "ONLY ONE" Solution:



Neo-Tee® is currently the only disposable T-Piece Resuscitator allowing affordable devices for every NICU bedside.

No Capital Equipment and the associated ongoing Biomedical/MFGR maintenance is required.

NRP Guidelines:

Use a CO₂ Detector with ET tubes, between a mask and PPV device and with laryngeal airways.

"As soon as you insert the endotracheal tube, connect a CO₂ Detector and confirm the presence of CO₂ during exhalation."

They also recommend using a colorimetric CO_2 Detector during ventilation. "Placing the CO_2 detector between the mask and PPV device can provide a visual cue that helps clinicians identify when they have achieved ventilation that inflates the lungs. This includes use with supraglottic airways to ensure proper placement. "As soon as you insert the laryngeal mask and begin PPV, connect a CO_2 Detector and confirm the presence of CO_2 during exhalation."

Mercury Medical "ONLY ONE" Solution:



Mercury provides the **ONLY** disposable CO₂ Detector solution for clinicians to meet this NRP guideline for premature infants below 1 kg with the Neo-StatCO₂ <Kg[®].

NRP Guidelines:

New Manometer: "To ensure that the appropriate pressure is used, a manometer should always be used with a self-inflating or flow-inflating bag."







AHA Guidelines for Adults & Peds Advanced Airway:

"Give 1 breath every 6 seconds (10 breaths/min)."

LiteSaver assists clinicians in meeting Breath Rate Guidelines!







Mercury Provides Products that Meet S.T.A.B.L.E. Guidelines


Reference: The S.T.A.B.L.E. Program, Guidelines for Neonatal Healthcare Providers - 6th Edition. ©2013 Kristine A. Karlsen. All rights reserved, Salt Lake City, S.T.A.B.L.E., Inc., www.stableprogram.org

S.T.A.B.L.E. - Sugar & Safe Care, Temperature, Airway, Blood Pressure, Lab Work, Emotional Support



S.T.A.B.L.E. Guideline:

Positive pressure ventilation (PPV) using a bag and mask or T-Piece Resuscitator may be necessary to support the deteriorating infant. (pg. 130)

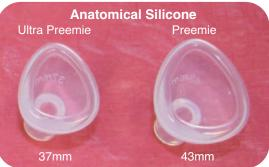


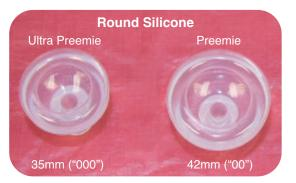
Mercury Medical Solution: Mercury has both self-inflating, flow-inflating bags as well as the Neo-Tee[®]. **ONLY ONE** Disposable T-Piece Resuscitator allowing affordable devices for every Labor & Delivery and NICU bedside as well as transport needs.

S.T.A.B.L.E. Guideline:

A well-fitting mask will help ensure a good seal. Position the cushioned, anatomically shaped face mask over the mouth and nose. (pg. 132)





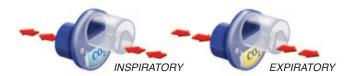


Mercury Medical Solution: Mercury offers choices of neonatal and infant round silicone masks and anatomical silicone and cushion face masks that provide a good seal.

S.T.A.B.L.E. Guideline:

Each delivery room, nursery, and emergency department should have a complete set of the items listed below (pgs. 135-136):

- CO₂ Detector (displays a color change when CO₂ is present when the infant exhales)*
- Resuscitation Bag
- T-Piece Resuscitator (if available)



*Mercury Medical Solution: Mercury provides the only disposable CO₂ Detector solution for premature infants below 1kg in the Neo-StatCO₂ <Kg®. This is the only available disposable solution for these tiny infants. Mercury also has several models of self-inflating and flow-inflating bags as well as the Neo-Tee® T-Piece Resuscitator.

S.T.A.B.L.E. Guideline:

Immediately check the tube location at the upper lip. One of the most common mistakes when intubating is to insert the ET tube too deeply. Attach a CO_2 Detector and confirm that you see the color change indicating the presence of CO_2 (this signifies the tube is in the trachea). (pgs. 140-141)



Mercury Medical Solution: Mercury provides the only disposable CO₂ Detector solution for premature infants below 1kg in the Neo-StatCO₂ <Kg[®]. It performs for 24 hours under 100% humidity.

S.T.A.B.L.E. Guideline:

If using a resuscitation bag, use a pressure manometer to measure the delivered peak inspiratory pressure (PIP). (pg 181)



Mercury Medical Solution: Optional color-coded manometers are available with Mercury's bags. It's a better alternative than connecting bags with an external manometer that may be broken, uncalibrated or not available during an emergency. External manometers are not MR conditional either. Mercury does have MR conditional manometers on its NuFLO₂® product family.

S.T.A.B.L.E. Guideline:

Note page 305 depicts a Neo-Tee® Infant T-Piece Resuscitator as part of the training in the slide show.

Mercury Medical® provides all of these Airway Management Solutions for complying with the latest Neonatal Resuscitation Guidelines.

Please visit the Mercury Medical website, or call the Customer Service Department for additional Product Information.

www.mercurymed.com 800.835.6633 / 727.573.0088



Since 1963

© 2/2018 ML2016-358 Rev. B



11300 - 49th Street North • Clearwater, Florida 33762-4807 USA 800.835.6633 or 727.573.0088 Fax: 727.573.6040

www.mercurymed.com